How to Register for Commencement

If you graduated the previous fall, or are graduating this current spring or upcoming summer you're eligible to participate in the Spring Commencement Ceremony. You only need to register for yourself as a graduate; guests attending to not need to register.

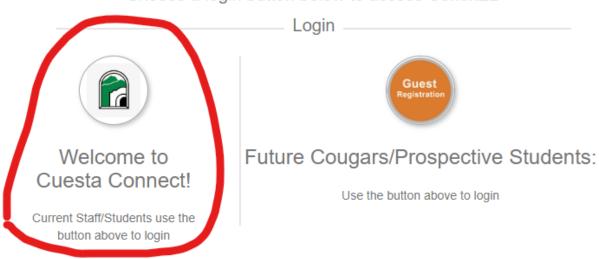
- 1. Follow the links provided on the <u>Commencement Website</u> or in the e-mail sent to graduates.
- 2. Select the appropriate Commencement Group. Commencement is divided into five groups based on Areas of Study. We encourage you to join the group for your Area of Study so you can walk with your classmates, but you're welcome to select the ceremony time that works best for your schedule.
 - a. Not sure what your Area of Study is? Check out the <u>Area of Study</u> webpage for more information.
- 3. You'll be directed to Cuesta Connect. Log in using your my.cuesta ID and password.



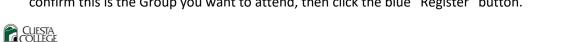
Not your school's page? Click here.



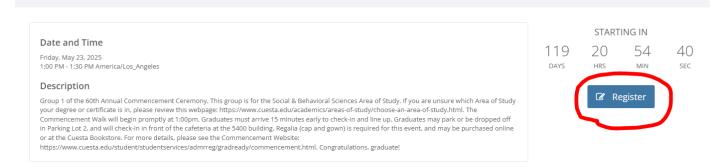
Choose a login button below to access ConexED



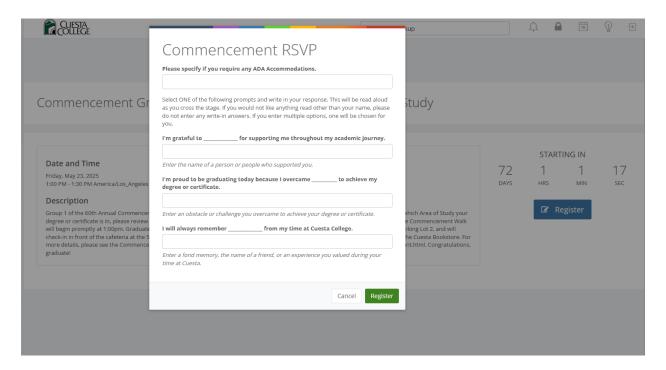
4. Once logged in, you will see the page for the Group that you selected. Read the description to confirm this is the Group you want to attend, then click the blue "Register" button.



Commencement Group 1, Social & Behavioral Sciences Area of Study



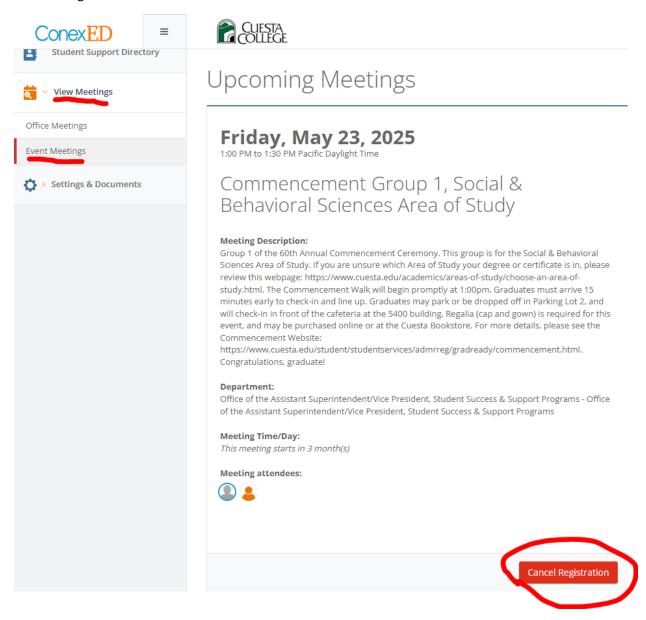
- 5. A pop-up window will appear with the following questions:
 - a. Please specific if you require any ADA Accommodations. If you have a disability or need support as per the Americans with Disabilities Act, specify the accommodations you will require. If you do not need accommodations, you may leave this field blank or type N/A
 - b. There are four fill-in-the-blank prompts. If you choose, one of these may be read aloud as you cross the stage to receive your diploma cover. If you would like one of these options to be read, choose ONE and complete the fill-in-the-blank in the field below. If you provide information for more than one option, one will be selected for you.



6. You're all set! You'll receive a confirmation e-mail to your my.cuesta e-mail address.

If you need to cancel or reschedule:

- 1. Click the link in your confirmation e-mail to cancel or reschedule OR
- 2. Log in to Cuesta Connect, go to "View Meetings" -> "Event Meetings", and click the "Cancel Registration" button.



Questions? Need Additional Help?

For any questions about the ceremony, check out the <u>Commencement Website</u> or contact grad@cuesta.edu for assistance.

Have you Applied for Graduation?

Applying for graduation is a separate process. Be sure to review the <u>Degree and Certificate Application</u> page.

If you have any questions contact eval@cuesta.edu for help.